



Investor Communique Performance overview - Q4 & FY2011

May 30, 2011



Disclaimer

- This presentation is for information purpose only and does not constitute an offer, solicitation or advertisement
 with respect to the purchase or sale of any security of Punj Lloyd (the "Company") and no part of it shall form
 the basis of or be relied upon in connection with any contract or commitment whatsoever.
- This presentation is not a complete description of the Company. Certain statements in the presentation and, if applicable, the subsequent question and answer session and discussions concerning the Company's future growth prospects contain words or phrases that are forward looking statements. All forward looking statements are subject to risks, uncertainties and assumptions that could cause actual results to differ materially from those contemplated by the relevant forward looking statement. Any opinion, estimate or projection herein constitutes a judgment as of the date of this presentation, and there can be no assurance that future results or events will be consistent with any such opinion, estimate or projection. The information in this presentation is subject to change without notice, its accuracy is not guaranteed, it may be incomplete or condensed and it may not contain all material information concerning the Company. We do not have any obligation to, and do not intend to, update or otherwise revise any statements reflecting circumstances arising after the date of this presentation or to reflect the occurrence of underlying events, even if the underlying assumptions do not come to fruition.
- All information contained in this presentation has been prepared solely by the Company. No information contained herein has been independently verified by anyone else. No representation or warranty (express or implied) of any nature is made nor is any responsibility or liability of any kind accepted with respect to the truthfulness, completeness or accuracy of any information, projection, representation or warranty (expressed or implied) or omissions in this presentation. Neither the Company nor anyone else accepts any liability whatsoever for any loss, howsoever, arising from any use or reliance on this presentation or its contents or otherwise arising in connection therewith. This presentation may not be used, reproduced, copied, distributed, shared, or disseminated in any other manner.



Punj Lloyd – The Group

Punj Lloyd Limited (A Diversified Global EPC Conglomerate)

Energy

- Oil & Gas Offshore Platform, Onshore Field Development, Pipelines, Tankage and Terminals, Process Plants,
- Power: Thermal, Nuclear
- Renewables: Non-conventional Power, Bio Fuels, Green Buildings & Infrastructure and Water

Infrastructure

- Transport :Subways & Metro Systems, Airports, Highways & Expressways, Tunnels & Caverns, Seaports & Terminals, Bridges, Flyovers & Interchanges
- Utilities: Reservoirs & Treatment Plants
- Building: Hospitality & Leisure,
 Commercial, Industrial, Institutional,
 Residential Complexes, Healthcare &
 Townships & Industrial Parks

Defence

- Land Systems, Aviation and Defence Electronics
- Onshore Drilling
- Polymers, Petrochemicals & Chemicals

Sembawang Engineers & Constructors Pte Ltd (One of the leading EPC Co. in Singapore)



- Civil Infrastructure & Transportation –
 MRT Stations, Roads, Bridges,
 Airports,
 Expressways, Jetties, Residential &
 Commercial Building, Leisure &
- Environment Water and Wastewater
 Treatment plants & Sewage Treatment
 Plants, Reservoir, Tunnel & Caverns
- Power Plants

Hospitality

Coal Mining & Commercial Real Estate
 Development

PL Engineering Limited (An Engineering Services Co.)

- -Oil & Gas
- Petrochemicals, Chemicals & Fertilizers
- Power: Nuclear & Thermal
- Automotive & Aerospace



Business Structure & Solutions

Oil & Gas	Onshore & Offshore Pipelines, Onshore & Offshore field Development, Gas Processing, Tankage and Terminals		
Process	Refineries, Polymers & Petrochemicals, Chemicals		
Power	Thermal, Nuclear		
Utilities	Water & Sewage Treatment Facilities, Reservoirs, Centralized Utilized		
Infrastructure	Subway & Metro Systems, Airports, Highways & Expressways, Bridges, Flyovers & Interchanges, Tunnels & Caverns, Seaports & Terminals		
Buildings	Hospitality & Leisure, Commercial, Industrial, Institutional & Residential Complexes, Healthcare, Townships & Industrial Parks		
Asset Management	Asset Preservation & Maintenance		





Financial Results & Operating Highlights

Q4 & FY2011





Financial highlights – Q4 FY11 (Consolidated)

- Q4 FY11 Net Sales at ₹ 2,192 Cr. vs ₹ 1,700 Cr. in Q4 FY10
- Q4 FY11 EBITDA at ₹ 208 Cr. vs ₹ (194) Cr. in Q4 FY10
- Q4 FY11 EBITDA Margin at 9.49% vs (11.41%) in FY10
- Q4 FY11 PBT at ₹ 45 Cr. vs ₹ (334) Cr. in Q4 FY10
- Q4 FY11 EPS (Basic) of ₹ 0.53 per share vs. ₹ (9.06) per share in Q4 FY10



Financial highlights – FY11 (Consolidated)

- FY11 Net Sales at ₹ 7,850 Cr. vs ₹ 10,448 Cr. in FY10
- FY11 EBITDA at ₹ 621 Cr. vs ₹ 541 Cr. in FY10
- FY11 EBITDA Margin at 7.91% vs 5.18% in FY10
- FY11 PBT at ₹ 16 Cr. vs ₹ 21 Cr. in FY10
- FY11 EPS (Basic) of ₹ (1.54) per share vs. ₹ (3.37) per share in FY10
- Order backlog of ₹ 22,805 Cr. as on May 30, 2011



Financial highlights – Q4 FY11 (Standalone)

- Q4 FY11 Net Sales at ₹1206 Cr. vs ₹ 1,214 Cr. in Q4 FY10
- Q4 FY11 EBITDA at ₹ 148 Cr. vs ₹ 173 Cr. in Q4 FY10
- Q4 FY11 EBITDA Margin at 12.27% vs 14.25 in FY10
- Q4 FY11 PBT at ₹ 26 Cr. vs ₹ 75 Cr. in Q4 FY10
- Q4 FY11 EPS (Basic) of ₹ 0.96 per share vs. ₹ 4.20 per share in Q4 FY10



Financial highlights – FY11 (Standalone)

- FY11 Net Sales at ₹ 4193 Cr. vs ₹ 7,117 Cr. in FY10
- FY11 EBITDA at ₹ 454 Cr. vs ₹ 782 Cr. in FY10
- FY11 EBITDA Margin at 10.82% vs 10.98% in FY10
- FY11 PBT at ₹ 11 Cr. vs ₹ 413 Cr. in FY10
- FY11 EPS (Basic) of ₹ 0.37 per share vs. ₹ 11.42 per share in FY10



Commenting on the Company's performance for Q4 and FY2011, Mr. Atul Punj, Chairman, Punj Lloyd Group, said:

"The rising commodity and oil prices, increasing interest rates, general inflationary trends, competitive pressure in our market and delays by some clients in providing clearances for work front, free issue equipment etc. have adversely affected the current years' financial performance.

Civil and Political unrest in Libya and inadequate order booking from Middle East region has resulted in significant reduction in revenue with consequent impact on profitability.

Sembawang, a PLL subsidiary, has acquired a 50% stake in a thermal coal mine in Central Kalimantan, Indonesia. This marks the entry of Sembawang in undertaking both project development and project delivery underwriting. This is expected to be a profitable business opportunity.

While the present is challenging, I maintain complete confidence in our capabilities and strengths and believe that we remain very well positioned to leverage opportunities in the Energy and Infrastructure business."



FY11 - Financial Overview

₹ Cr

	Standalone		Consolidated	
Description	as at the end of		as at the end of	
Description	31.3.2011	31.3.2010	31.3.2011	31.3.2010
	(Audited)	(Audited)	(Audited)	(Audited)
Sales & Contract Revenue	4193	7117	7850	10448
Other Operating Income	264	86	317	91
Other Income	23	27	21	14
Total Income	4480	7230	8188	10553
EBIDTA	454	782	621	541
Interest Expense	310	264	357	307
Depreciation	156	133	269	227
PBT	11	413	16	(301)
Tax	(2)	45	66	137
PAT	13	368	(50)	(438)
Cash Profit	169	501	219	(211)
Equity Share Capital	66	66	66	66
Networth	3565	3577	2985	3028

Ratios				
EBIDTA as % of Sales	10.83%	10.99%	7.91%	5.18%
Earning Per Share	0.37	11.42	(1.54)	(3.37)
Net Block of Fixed Assets (₹ Cr.)	1422	1314	2469	2338
Book value per Share (₹)	107.35	107.71	89.88	91.18
Net Debt to Equity (Times)	0.82	0.93	1.11	1.27

^{*} The board has approved a final dividend @ 7.5% i.e. 0.15 per share, for FY 2011.



AUDITOR'S OBSERVATION AND OUR COMMENTS

QUALIFICATION

• The auditor of the company have qualified their report on standalone and consolidated financial results for the year ended March 31, 2011 and March 31, 2010 in respect of accounting of claim of Rs. 243 crores on Heera Redevelopment Project (HRP) with ONGC, based on management's assessment of cost over-run arising due to design changes and consequent changes in the scope of work on a project and also non-accounting of liquidated damages amounting to Rs. 65.49 crores deducted by the customer. Further, there are other debtors outstanding of Rs. 84.45 crores and unbilled work in progress of Rs. 160.33 crores relating to the said project as at March 31, 2011.

Management Comments:

• The Company has initiated arbitration proceedings against the customer during the year. The management is confident of recovery of amounts exceeding the recognized claim and waiver of liquidated damages and is also confident of recovery of other debtors and unbilled work in progress.

QUALIFICATION

• The auditors of the Company have qualified their report on standalone and consolidated financial results for the year ended March 31, 2011 in respect of the accounting of claims of Rs. 89.73 crores on two projects, based upon management's assessment of cost over-run arising due to delay in supply of free issue material by the customers, changes in scope of work and/or price escalation of materials used in the execution of the project.

Management Comments:

• The management, based on its assessment, is confident of recovery of amounts exceeding the recognized claims.



AUDITOR'S OBSERVATION AND OUR COMMENTS

MATTER OF EMPHASIS

• The auditors of the Company in their report on standalone and consolidated financial results for the year ended March 31, 2011 have invited attention to deductions made/ amount with held by some customers aggregating to Rs 72.51 Crores.

Management Comments:

• The Company had executed certain projects for some customers in earlier years. These customers have withheld amounts aggregating to Rs. 72.51 Cr on account of liquidated damages and other deductions, which are being carried as sundry debtors. The Company has also filed certain claims against these customers. The Company has gone into arbitration/ court proceedings against these customers for recovery of amounts withheld as liquidated damages & other deductions and for claims of the Company. Pending outcome of arbitration, amounts withheld for liquidated damages & other deductions are being carried forward as recoverable. The Company has been legally advised that there is no justification in imposition of liquidated damages and other deductions by these customers and hence the above amounts are considered good for recovery and fairly stated.

QUALIFICATION / DISCLAMER

• The auditors of the Company have qualified their report on standalone and consolidated financial results for the year ended March 31, 2011 in respect of the one of the Company's branch and subsidiary at Libya which has assets aggregating to Rs. 990.73 crores and Rs. 1,219.07 crores respectively at Company and Group level as at March 31, 2011. The Branch has also received advances from customer of Rs. 513.39 crores.

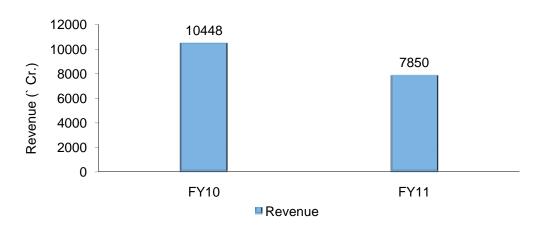
Management Comments:

 Due to civil and political disturbances and unrest in Libya, the work on all the project has stopped, the resources have been demobilised and necessary intimation has been given to the customers. The Company has also filed the details of the outstanding assets with the Ministry of External Affairs, Government of India, Pending the outcome of the uncertainty, the aforesaid amounts are being carried forwards as realizable.

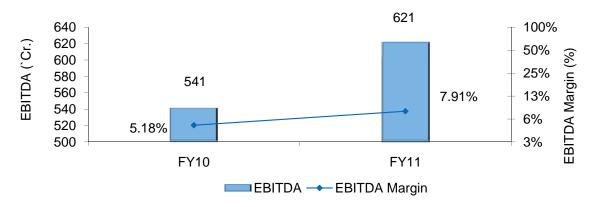


Revenues & EBITDA

REVENUE



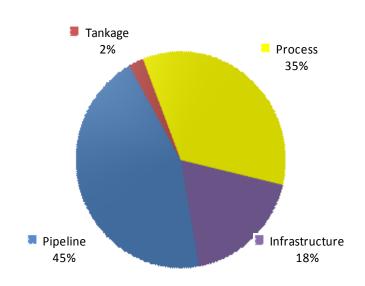
EBITDA





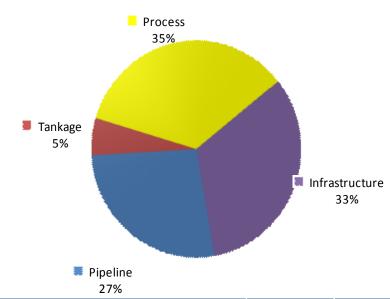
Revenue Analysis – Sector wise break-up

FY 2010



Description	₹ Cr	%
Pipeline	4,850	45%
Tankage	251	2%
Process	3,757	35%
Infrastructure	2,017	19%
Total	10875	100

FY 2011

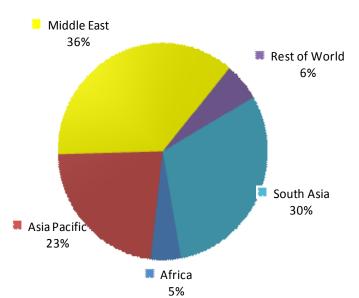


Description	₹ Cr	%
Pipeline	2,199	27%
Tankage	453	6%
Process	2,836	35%
Infrastructure	2,700	33%
Total	8188	100



Revenue Analysis – Geographical break-up

FY 2010 FY 2011



Description	₹ Cr	%
Africa	503	5%
Asia Pacific	2,471	23%
Middle East	3,960	36%
Rest of World	616	6%
South Asia	3325	31%
Total	10875	100

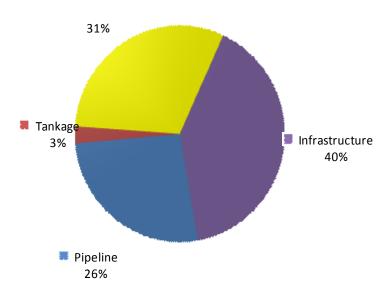
Asia Pacific 42%	Middle East 16% Rest of World 4% South Asia 35%
	Africa 3%

Description	₹ Cr	%
Africa	249	3%
Asia Pacific	3,469	42%
Middle East	1,314	16%
Rest of World	329	4%
South Asia	2827	35%
Total	8188	100



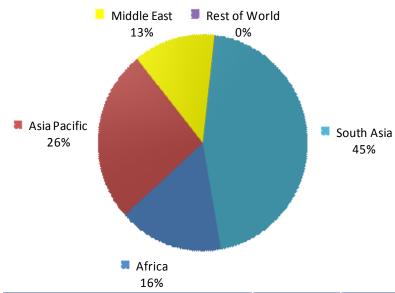
Order Backlog as on May 30, 2011

Business Segment



Description	₹ Cr	%
Pipeline	6,016	26%
Tankage	575	3%
Process	6,996	31%
Infrastructure	9,218	40%
Total	22805	100

Geographical Segment



Description	₹ Cr	%
Africa	3,677	16%
Asia Pacific	5,896	26%
Middle East	2,875	13%
Rest of World	18	0%
South Asia	10338	45%
Total	22805	100



Order Book Update key orders bagged in FY2011

Order	Detail	Value (₹ Cr.)
Energy	EPC contract of a new oil storage complex at Ras Lanuf Export Terminal from Harouge Oil Operations in Libya	287
Energy - Process Plant	Repeat order from Paradip Refinery for Mechanical and Piping for FCC and PRU units	169
Energy - Process Plant	EPC order from Indian Oil Limited for Paradip Refinery Project for Kero Treatment Unit	1,123
Energy - Process Plant	Contract for the Shah Gas Development project in Abu Dhabi in consortium with Technicas Reunidas of Spain to execute the Gas Gathering Package. Total order value 2056 Cr , our share RS 634 cr.	634
Energy - Process Plant	Order for Cuddalore Refinery Project of Nagarjuna Oil Corporation Ltd. in Tamil Nadu.	320
Energy - Process Plant	Two Refinery Construction Projects to construct a Petro Fluid Catalytic Cracking (PFCC) unit and Offsite Facilities at The Mangalore Refinery	179
Energy - Process Plant	EPC project comprising of compressor package, Glycol Dehydration Package, pipeline, flare, utilities & other facilities	394
Pipelines - offshore	EPCIC order from Pertamina for three well head platforms and laying three segments of offshore gas pipeline along with 'wye' installation	271
Pipeline	EPC Project for laying of Oil & Gas pipelines * Client name & project details are not specified owing to client confidentiality requirements	2114
Pipeline	Order from Saudi Aramco for EPC of offsite pipelines for the Yanbu' Export Refinery in . Scope of work includes EPC of steel pipelines	450
Pipeline	Repeat order for Onshore Gas Pipeline from PTT Public Company Limited in Thailand.	1,299



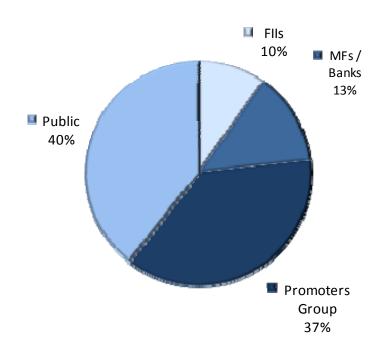
Order Book Update key orders bagged in FY2011

Order	Detail	Value (₹ Cr.)
воот	BOOT Annuity Project from NHAI for upgradation of NH-31 from Khagaria to Pumea in Bihar	735
Construction	Civil contract from West Bengal Medical Services Corporation Limited (WBMSC) for planning, design and construction of three Medical Colleges in West Bengal	183
Construction	Contract from Resorts World Sentosa, to construct hotel, villas, marine life park and water theme park in Singapore.	1,394
Construction	Contract from Rajiv Gandhi Institute of Petroleum Technology to construct the institute complex and site in Rai Bareli	179
Construction	Contract from the Ministry of Health & Family Welfare for construction of Hospital Complex at AllMS, Raipur	115
Construction	Civil works for two commercial building & podium at Panvel SEZ project site for Sunny Vista	241
Construction	Railways Contract for building a railway siding for the Uttar Pradesh Rajya Vidyut Utpadan Nigam Ltd (UPRVUNL)	114
Solar Utility	Solar EPC contract from the Public Health Engineering Department of the Government of Bihar	232
Water Treatment	EPC Contract from Petroleum Company Occidental, Mukhaizna for new water treatment plant at the oil production fields in	322
Water Treatment	Project from PUB, the national water agency of Singapore for construction of a new waterworks by Sembawang	614



Shareholding Pattern

As on March 31, 2011



IPO	January 2006
Stock Split (FV ₹ 10/– to FV ₹ 2/–)	April 2007
BSE Code	532693
NSE Code	PUNJLLOYD
NSDL / CDSL – ISIN	INE701B01021
Bloomberg Code	PUNJ:IN
Reuters Code	PUJL.BO



Investor Relation - Contacts

For further information please contact:

Anil Jain Gavin Desa / Sameera Kedar

Punj Lloyd Ltd. Citigate Dewe Rogerson

Tel: 0124 2620 450 Tel: 022 6645 1237 / 1216

Fax: 0124 2620 111 Fax: 022 6645 1200

ripudamansingh@punjlloyd.com sameera@cdr-india.com





Thank You